



Way Finding Solutions

VISITOR P

Solid everlasting and multifunctional.

The EXterior product line was created for demanding exterior (but also interior) compositions.

This versatile system, merged or not with other materials, results in creative and durable formations.



#### **Features**

€ U.S.A.

E Europe

- Post, bar and panel system
- A base for different creations and designs
- Modular and durable
- Can be combined with most (even existing) posts
- 4 different standard heights
- Choice between two different interlocking systems
- Transverse mounting or "flagging" (on posts) in all directions.

Africa

China

Triline®

- Inserts of large message panels possible
- Also suitable for indoor applications
- Also suitable for creation of modular stands



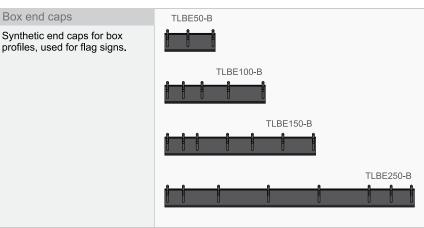
|             | раде |
|-------------|------|
| Products    | 4.3  |
| Assembling  | 4.4  |
| ouble posts | 4.6  |
| -lags       | 4.8  |
|             |      |

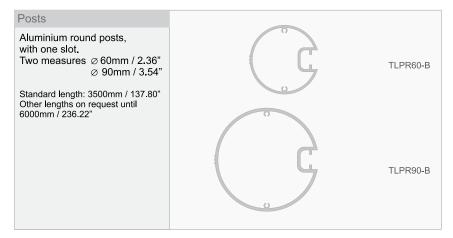
Way Finding Solutions



## Exterior products

| Box profiles   |                     |
|--|---------------------|
| Besides offering the normal<br>ettering applications, the<br>TLB50, TLB100 and TLB250<br>also give you the possibility to<br>create (large) message panels,<br>nserting materials with a<br>thickness up to 9mm/0.35". | TLB50-B<br>TLB100-B |
|  | TLB150-B            |
|  |                     |
|  | TLB250-B            |
|  |                     |
|  |                     |





| Post caps<br>Aluminium round end caps,<br>for posts: TLPR60 & TLPR90<br>In combination with TLSCR2.                                     |    | TLDOPR60-B<br>TLDOPR90-B |
|---|----|--------------------------|
| Adapter<br>Aluminium profile for reducing<br>the standard 9mm insert<br>measure to 2.5mm / 0.098" in<br>the TLPR60/90 and box profiles. | ٦F | TLAD2-B                  |

| Article code | width frame   | Insert measure |  |
|--------------|---------------|----------------|--|
| TLB50-B      | 50mm / 1.22"  | 9mm / 0.35"    |  |
| TLB100-B     | 100mm / 1.22" | 9mm / 0.35"    |  |
| TLB150-B     | 150mm / 2.44" | -              |  |
| TLB250-B     | 250mm / 2.44" | 9mm / 0.35"    |  |
| TLBEV-B      | -             | 9mm / 0.35"    |  |
| TLPR60-B     | -             | 9mm / 0.35"    |  |
| TLPR90-B     | -             | 9mm / 0.35"    |  |
| TLAD2-B      | -             | 2.5mm / 0.098" |  |
|              |               |                |  |



#### Single bases

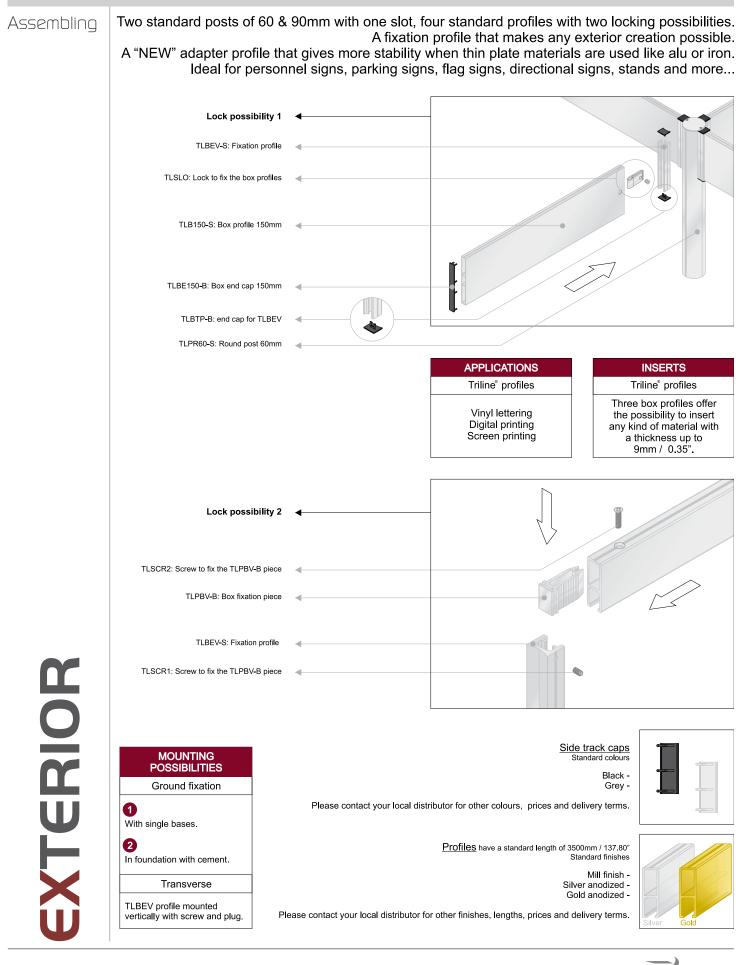
Steel bases, with a metal protection coating ( galvanised ) to fix our posts such as TLPR60 & TLPR90. Material thickness of the floor base is 8mm/0.31".

Other sizes/models and colours on request.




Way Finding Solutions

#### Exterior




### Assembling




Way Finding Solutions

#### Exterior - Double Posts 60

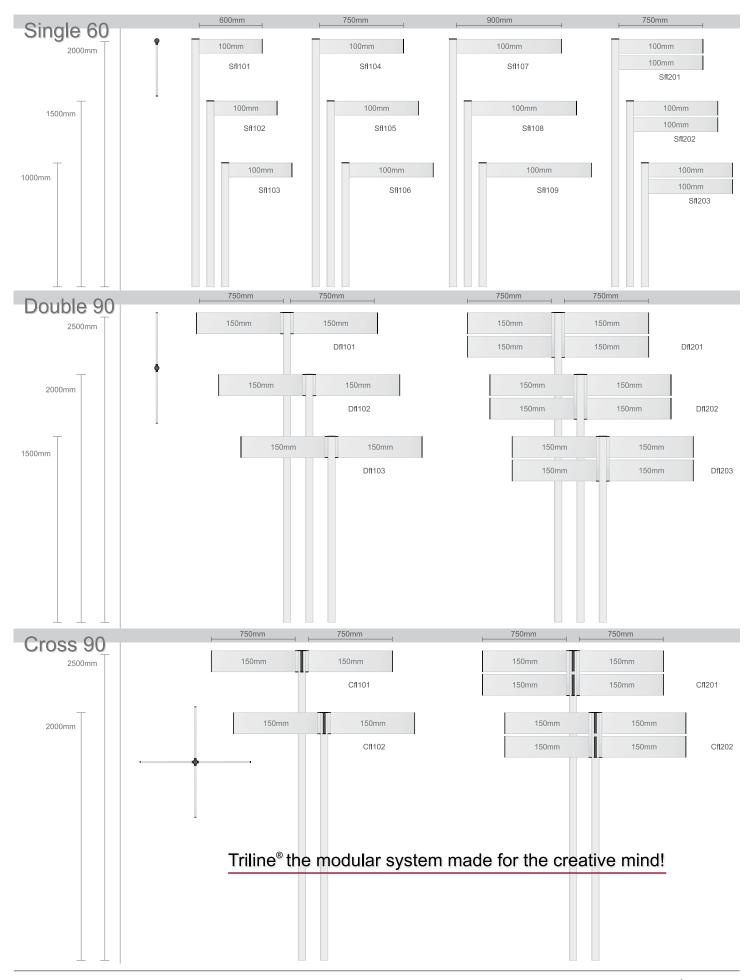




### Double Posts



Way Finding Solutions





# Extra profiles

| . 600mm   | , , 750mm   | 900mm                                      |                      |
|---|---|--|----------------------|
|   |   |  | 100                  |
|   |   |  | 100mm                |
| Pfl110  | Pfl111  | Pfl112                                     |                      |
| 600mm   |   | 900mm                                      | 150                  |
|   |   |  |                      |
|   |   |  | 150mm                |
| Pfi113  | Pfi114  | Pf1115                                     |                      |
| 600mm   | 750mm   | 900mm                                      | 250                  |
|   |   |  | 230                  |
|   |   |  |                      |
|   |   |  | 250mm                |
| Pfl116  | Pf1117  | Pfi118                                     |                      |
|   |   |  |                      |
|   |   | Wal  | I mounted flag signs |
| 100mm   | 200mm   | 300mm                                      | 100                  |
|   |   |  | 100mm                |
| Wf1101  | Wfl102  | Wf1103                                     |                      |
| , 150mm ,   | 300mm   | , 450mm ,                                  |                      |
|   |   |  | 150                  |
|   |   |  | 150mm                |
| Wf1104  | Wf1105  |  |                      |
|   |   |  |                      |
| 250mm   | 500mm   | 750mm                                      | 250                  |
|   |   |  |                      |
|   |   |  | 250mm                |
|   |   |  |                      |
| Wfl107  | Wf1108  | Wf1109                                     |                      |
| 1 × 1   |   |  |                      |
| technical support engine  | sor contraction of the second s | VISITOR                                    |                      |
| TO DESCRIPTION  |   |  |                      |
|   | 1 1   |  |                      |
| TO NOT THE  |   | ISITI                                      |                      |
|   | V.  |  |                      |
|   |   |  |                      |
| This is only a sales  | tion of the andless same in -ti-  | n peoplibilition that the Triling® suctors |                      |
| This is only a selection of the endless combination possibilities that the Triline <sup>®</sup> system offers.<br>You can't find what you need? Contact us and we will help you to find the solution! |   |  | ers.                 |
|   | •   |  |                      |
|   |   |  |                      |

Way Finding Solutions

**Triline**<sup>®</sup> **International Ltd.** Via Bernadino Zenale, 82 – 20024 Garbagnate Milanese (MI) – Italy Tel: +39 02 99 02 11 54 – Fax: +39 02 99 02 22 91 – E-mail: info@trilinesigns.com – Web: www.trilinesigns.com